

PARKING AREA BEST PRACTICES:



VACUUM AND BRUSH REMOVAL OF DEBRIS



LOW PROFILE FOR COVERED PARKING STRUCTURES



LARGE BACKPACK STORAGE CAPACITY

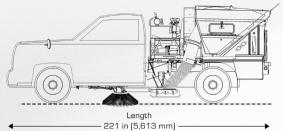


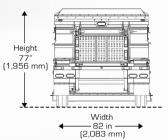
CONVENIENT GARBAGE BAG TRANSPORTATION

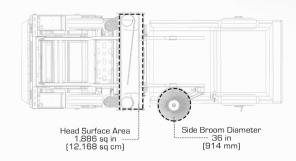
Your Schwarze Representative

The Schwarze Updraft is designed for long-life and low cost of ownership and will keep your crews in the field working. Features like Schwarze Sweeps-In-Reversesm and WhisperWheelsm Fan system allow your operators to be efficient and productive. The Updraft provides quick work of maintenance items so your sweeper spends more time making you money and less time in the shop.

SuperVac







GENERAL SPECIFICATIONS:

6200 lbs (2812 kgs) Total empty weight 133 in (3378 mm) Wheelbase Sweeping width 81 in (2057 mm) With one gutter broom option 97 in (2464 mm) Turning radius 274 in (6960 mm) 221 in (5613 mm) Overall length Overall height (without beacon) 77 in (1956 mm) 89 in (2261 mm) Overall width

AUXILIARY ENGINE:

Engine Honda iGX800 Displacement 779 cc Horse Power 25 4-Stroke 2-Cylinder OHV Electronic Fuel Injection (EFI) Cast Iron Sleeve

(Optional) 26.5 HP, Kohler ECH740 747 cc

DEBRIS HOPPER:

Volumetric capacity 2.0 cu yd (1.53 cu m) **Dumping** Hydraulic high dump Material Stainless steel Dump height 67 in (1702 mm)

Dumping tilt angle

Inspection doors 1 on left side 1 on right side

Controls Electric: in-cab Imron Elite® Paint.

ELECTRICAL SYSTEM:

Battery 1 @ 12 V. 750 cca each Controls

Electric; in-cab

Circuit protection Resettable circuit breakers Rear view camera Color: dash mounted

FAN SYSTEM:

Type Whisper wheel turbine

Drive Belt driven Number of blades 10

Diameter

24 in (610 mm) Construction Welded abrasion-resistant steel

Housing liner Bolt-in corded rubber Mountina Pillow block bearings Vacuum enhancer For heavy/light material

HYDRAULIC SYSTEM:

Belt driven gear pump Type Fluid capacity 3 gal (11.4 l) Power gutter broom Purpose Dump system hydraulics 12 V power unit

PICKUP HEAD:

Type Debris-moving blast and suction

Material Stainless steel Operating direction Forward and reverse

Suspension 2 trailing arms; 4 springs balanced Length 81 in (2057 mm)

10 in (254 mm) Pressure hose diameter Suction hose diameter 10 in (254 mm)

Flap design 3 flaps

Controls Hydraulic raise and lower Skids Tungsten carbide

OPTIONAL WATER SYSTEM:

Diaphragm Type Tank capacity 12 gal (46 I) Construction Aluminum Pump Electric 12 V dc Controls Electric: in-cab Filter 100 mesh screen Removable Mounting Fill diameter 3 in (76.2 mm)

2 on broom; 2 inside hopper Nozzles

Optional Front spray bar

SIDE BROOM:

Type Poly wafer

Wafers 2 - disposable wafers Diameter 36 in (914 mm) Hydraulic torque motor Drive

Speed Variable

Mounting Trailing arm design Location Left hand side Free floating Suspension Wear adjustment Automatic Impact protection Spring

Tilt angle adjustment Manual; at broom

OPTIONAL EQUIPMENT:

Polyethylene tool box Rear trash bag rack Cab mounted strobe Extra flood light Air compressor with in-cab controls

Note: design and specifications subject to change without notice.





warranty coverage as the standard warranty but extends the coverage from 2 up to 5 years.



All schwarze sweepers come with a standard one-year / 1200 hours parts & labor warranty with extended warranty options that provide the same

