







- SuperVac Aero

SuperVac Aero™

2 Cubic Yard Portable Slide-In/Trailer Sweeper

*Sweepers shown with optional equipment

PARKING AREA BEST PRACTICES:



POWERFUL SWEEPING ENGINE WITH 7 GALLON FUEL TANK



THREE-PIECE BIN SYSTEM FOR EASY DEBRIS REMOVAL



REMOVABLE HOPPER SCREEN FOR EASY CLEANING

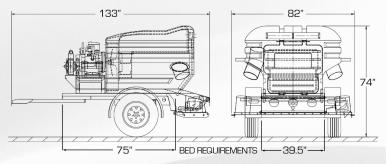


BACK-UP CAMERA SYSTEM FOR ADDED SAFETY

Your Schwarze Representative

The Schwarze SuperVac Aero is an entry level parking lot sweeper with plenty of power and a 2.0 cubic yard hopper. With its rotationally molded hopper, the Aero is designed for easy cleanout, no rust and is extremely durable. Ideal for any universities, parks and rec facilities and other agencies not wanting the expense of a dedicated chassis and sweeper combination.







Honda GX690 Displacement 688 cc Horse Power 22.1 4-Stroke 2-Cylinder OHV Cast Iron Sleeve

DEBRIS HOPPER:

Volumetric capacity Construction

Dust separator Separator screen

FAN SYSTEM:

Type Drive Number of blades Speed Diameter Construction Mounting Replaceable Slide-in replaceable Radial blade Belt driven; 3V

Impact and abrasion-resistant

2.0 cu yd (1.53 cu m)

polyethylene

6

3600 rpm 20 in Welded; abrasion-resistant steel Pillow block bearings

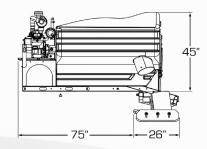
SWEEPING HEAD:

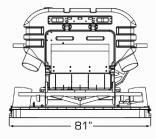
Type Suspension Construction Width Flap design Skids Suction hose diameter Pressure hose diameter Lift/Lower

UNIT:

Stands Curb Weight Debris-moving blast and suction 2 trailing arms Steel 78 in (1981 mm) 2 flaps Tungsten Carbide 10 in (254 mm) 10 in (254 mm) Manual crank winch

4; one at each corner 1000 lbs (approximately)





WATER SYSTEM:

Type Location Controls Tank capacity Tank construction Gravity-to-intake At sweeping head; Outside at water tank 25 gal (94.6 L) Non-corrosive plastic

STANDARD EQUIPMENT:

Pulse-type fuel pump Full pressure lubrication Manual throttle & choke with remove cables Full flow spin-on oil filter Solenoid fuel shutdown carburetor Cast iron cylinder sleeves Oil pressure shut-off switch Large dual element air cleaner Large ball bearing on PTO side 12 V electric starter with remote mount key switch Wireless rear view camera with 7" color monitor

OPTIONAL EQUIPMENT:

Strobe light Flood light Mounted clean air blower Backpack blower rack Trailer mounted

Note: design and specifications subject to change without notice.

All schwarze sweepers come with a standard one-year / 1200 hours parts & labor warranty with extended warranty options that provide the same warranty coverage as the standard warranty but extends the coverage from 2 up to 5 years.









© 2024 Schwarze Industries 1055 Jordan Road Huntsville, AL 35811 800.879.7933 An Alamo-Group Company